



Free informational handouts for educators, parents, and students

Community Helpers Help Us Learn!

by Julie A. Daymut, M.A., CCC-SLP



Community helpers are people who live and work in our communities. They do many different things to help us every day. They provide us with goods (products we use) and services (things they do for us). Some examples of community helpers are: doctors, nurses, chefs, bakers, astronauts, soldiers, teachers, dentists, mail carriers, bus drivers, coaches, babysitters, fishermen, plumbers, firefighters, farmers, librarians, and volunteers. Think of all the people in your community who do these jobs. Talk about these different jobs with your children. Your children can learn a lot from community helpers!

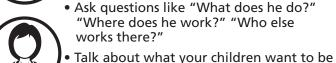
In school, teachers use themes—or certain topics—to help students learn. *Community helpers* is a theme. Children often learn about community helpers in preschool or elementary school. To learn about these workers and their jobs, teachers may show a video in class, have a community helper visit to talk about his/her job, or take students on a field trip to see community helpers in the places they work.

What Can Community Helpers Teach Children?

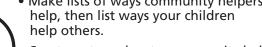
Community helpers are part of children's everyday lives. When children interact with community helpers, they communicate and socialize. They learn new vocabulary, ask and answer questions, and gain knowledge about the world around them. In school, they look at books, sing songs, color pages, make crafts, and play dress up to learn about these workers. You can help your children learn about community helpers too. Here are some activities to do with your children at home.



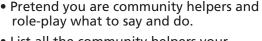
- Name all the tools a community helper needs to complete the job.
- Draw pictures of community helpers at work.



Make lists of ways community helpers
 help, then list ways your children



 Create a story about a community helper and help your children write it down.



- List all the community helpers your children know and talk about them and how they help.
- Read books about community helpers.
- Talk about what different community helpers have in common with each other.
 - Make a map of your community and mark the places that have community helpers.
- Play dress up and act out community helpers' jobs.
 Put on a play with community helper

dolls or puppets.

- Visit community helpers and have them tell your children what they do and what they like about their job.
- Group community workers by category, such as medical workers or outdoor workers, to practice sorting skills.





For more FREE Handy Handouts®, go to www.handyhandouts.com